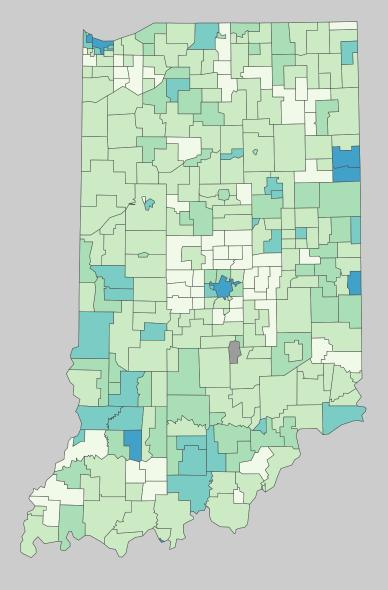
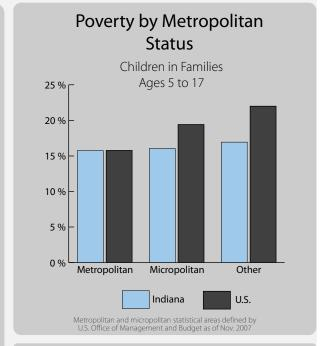
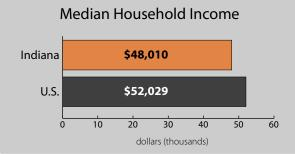
U.S. Census Bureau

## Poverty Estimates, 2008: Indiana

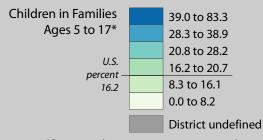
## School Age Children In Poverty by School District







## **Percent in Poverty by School District**



\* Percentages shown are not true poverty rates as the denominator includes all children ages 5 to 17

Source: U.S. Census Bureau, Small Area Income and Poverty Estimates (SAIPE) Program, Nov. 2009

0 20 Mile

Unified and Elementary School District boundaries are as of January 1, 2008