


# **PROFILE OF OWNERS AND RENTERS**

#### What kind of homes are owners and renters living in?

Owners and renters occupy homes of different types and sizes.



## How do owners and renters like where they live?

The AHS asks several questions to better understand households' satisfaction with different aspects of their neighborhoods.



Agree that their neighborhood has good public transportation services






Agree that their neighborhood has good schools





Agree that their neighborhood has a lot of petty crime







communities are

owner-occupied renter-occupied1 <sup>1</sup>Includes communities that are gated or surrounded by walls or

fences that prevent access by persons other than residents. Restricted to houses in subdivisions, multiunits, and mobile homes in groups of two or more.

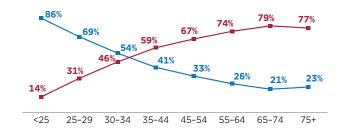
### What do we know about owners and renters?

Demographic and housing cost data collected in the AHS make comparisons of household characteristics and costs of owning versus renting possible.



Householders with a bachelor's degree or higher

#### Percentage of owners and renters by age of householder





\$1,137 Median monthly \$1,071 total housing cost (including



\$75,000 \$40,000 Median household income



utilities)

monthly cost

Source: U.S. Census Bureau and U.S. Department of Housing and Urban Development, 2019 American Housing Survey.



