### Webinar: Impacts from the COVID-19 Pandemic

July 29, 2021



Michael C. Cook, Sr.
Chief, Public Information Office (PIO)
Moderator



Donna M. Daily Chief, American Community Survey Office (ACSO) Presenter



July 29, 2021

### **Audio Conference Access Information**

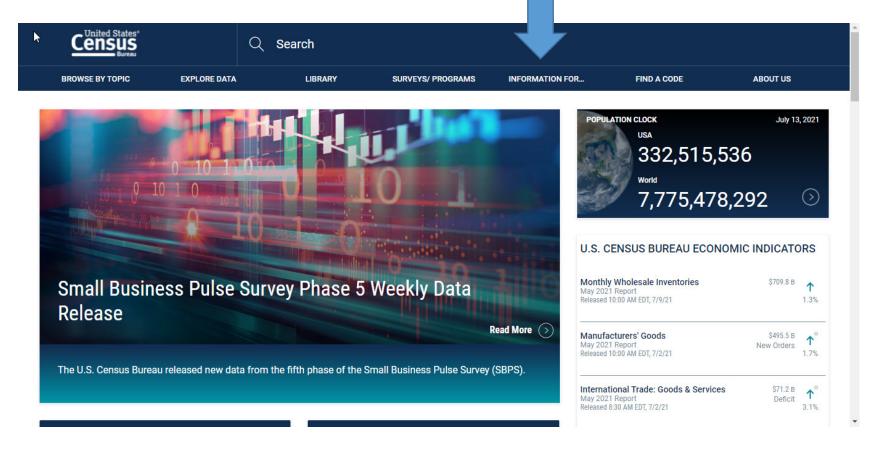
To ask a question, you must dial in:

Toll-free number: 1-888-566-5775

Participant passcode: 6714070

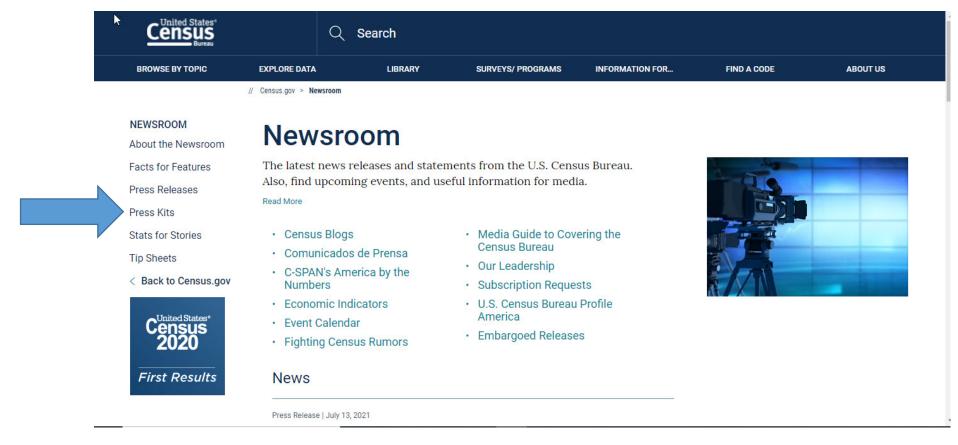


July 29, 2021





July 29, 2021





July 29, 2021

Donna M. Daily Chief, American Community Survey Office

#### **Audio Conference Access Information**

You must call by phone to ask questions
Toll-free number: 1-888-566-5775 | Participant passcode: 6714070



## The American Community Survey Overview

- Introduction to the ACS
- Impact of COVID-19 on ACS Data Collection Operations
- Impact of Data Collection Challenges on 2020 ACS Data Quality
- Plans for 2020 ACS Data Products
- Questions




## The American Community Survey The Foundation

### The American Community Survey is on the leading edge of survey design, continuous improvement, and data quality

- The nation's most current, reliable, and accessible data source for local statistics on critical planning topics such as age, children, veterans, commuting, education, income, and employment
- Surveys **3.5 million** addresses and informs over **\$675 billion** of Federal government spending each year
- Covers 40+ topics, supports over 300 evidence-based Federal government uses
- Typically provides three key annual data releases:
  - 1-year Estimates (for large populations)
  - 1-year Supplemental Estimates (for small populations)
  - 5-year Estimates (for very small populations)





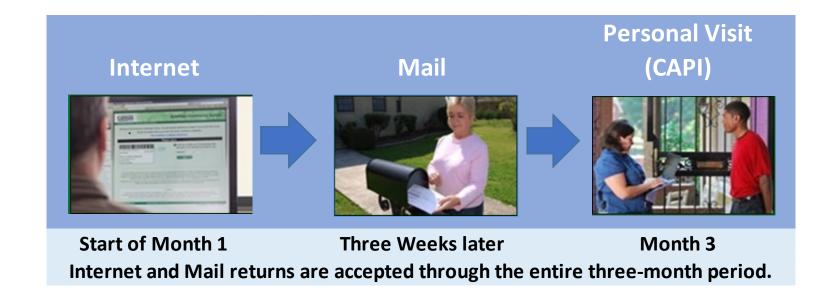
How is the American Community Survey Different From a Census?

ACS	Census	
Purpose		
Sample estimates	Official counts	
Collects		
Detailed social, economic, housing, and demographic characteristics	Basic demographics	
Produces Produces Produces		
Population and housing characteristics	Population and housing totals	
New Data Every		
Year	10 years	
Data Reflect		
Period of time	Point in time	



### The American Community Survey ACS Data Collection Process: Pre COVID-19

- The ACS is a continuous, multimode survey that uses a multiple mailing strategy
- Data collection for each monthly panel takes place over a three-month period





#### Data Collection Modifications Due to COVID-19

#### Mail

- Suspended mail operations starting mid-March through June 2020
- Resumed limited mail operations in July 2020
- Restored our full 5-piece mail strategy in April 2021

#### <u>Internet</u>

 The internet option was available only to a subset of our full sample due to reduced mailings during April—June 2020

#### **In-Person Interviewing**

• In-person interviewing for housing units and group quarters was suspended mid-March—June 2020



## The American Community Survey Data Collection Modifications Due to COVID-19

#### **In-Person Interviewing**

#### Housing Units

- In-person interviewing was suspended mid-March—June 2020
- Only telephone interviews were conducted during this period
- In-person interviewing resumed for some areas in July 2020 and for all areas without stay-at-home orders in September 2020

#### Group Quarters (GQ)

- Suspended interviewing mid-March—June 2020 due to COVID-19 restrictions
- Began in-person interviewing in July 2020, however some facilities continued to restrict access
- Applied select use of administrative records



# The American Community Survey Operational Considerations for Addressing the Data Collection Challenges

- The ACS is an ongoing survey that is designed to collect data for a new sample each month
- Thus, the ACS could not postpone nonresponse follow-up until after the peak pandemic months when it could be conducted in person, which led to a lower overall response rate and a less representative sample
- The 2020 Census was able to postpone their nonresponse follow-up until a time when they could carry out their full planned operation
  - This allowed the 2020 Census to mitigate the potential high nonresponse they would have faced had they continued their nonresponse operations during peak pandemic months
  - As a result, the 2020 Census could limit the effects of the pandemic on data quality in ways that the ACS could not
  - Overall, this translated into the 2020 Census being able to maintain higher quality throughout their data collection operations



## The American Community Survey Impact of Data Collection Challenges on ACS Data Quality

- The ACS uses a multi-mode data collection strategy with multiple mailings in order to get responses from all segments of the population
- Given the limitations in our data collection for the 2020 ACS and our inability to fully utilize all three modes, we were unable to collect information from certain segments of the population
- Due to changes in our data collection operations, our response universe was different than the full population
- As a result, significant nonresponse bias was present in the collected data



## The American Community Survey Impact of Data Collection Challenges on ACS Data Quality

- All surveys typically have some nonresponse bias because those who do not respond tend to be different from those who do respond
- Our standard methods for mitigating the nonresponse bias are insufficient for this data year
- The 2020 ACS data collection had the lowest response rate ever for the survey at 71%, down from 86% in 2019 and 92% in 2018
  - This rate is an average across the entire data collection year
  - Response rates during the peak pandemic months were significantly lower



### The American Community Survey 2020 ACS Data Products

The Census Bureau is committed to releasing quality data about America's people, places and economy

#### **2020 ACS 1-Year Experimental**

- Standard 2020 ACS 1-year data products will not be released because the data do not meet our statistical quality standards - <a href="https://www.census.gov/about/policies/quality/standards/standardf1.html">https://www.census.gov/about/policies/quality/standards/standardf1.html</a>
- An analytical report with more information on the data and related quality metrics will be shared
- The following experimental products will be released for research purposes:
  - Limited set of tables using experimental weights for limited geographic areas
  - Research paper explaining the experimental weighting methodology
  - Public Use Microdata Sample (PUMS) File containing experimental weights
- 2020 ACS 1-year health insurance data will not be included in the 2020 Current Population Survey
   Health Insurance Report



## The American Community Survey 2020 ACS Data Products

#### 2016-2020 ACS 5-Year

- Plan is to release the standard set of 5-year ACS products using our normal methodology
- Impact of nonresponse bias present in the 2020 ACS collected data on the 5-year estimates should be smaller
  - Approximately 6 months of the 2020 ACS data were strongly impacted to varying degrees
  - This represents one-tenth of the 5-year period as opposed to one-half of the 1-year estimates
- Thorough data review is being conducted in order to assess the quality of the 5-year data



#### Schedule of 2020 ACS 1-Year Experimental Data Releases

2020 ACS 1-Year Experimental Release		
Data Products	Target Release	
Media Advisory	July 2021	
Webinar and News Release	July 2021	
Analytical Report	October 2021	
Working Paper on Experimental Methodology	November 2021	
1-Year Experimental Estimates	November 2021	
1-Year Public Use Microdata Sample (PUMS) with Experimental Weights	December 2021	




#### Schedule of 2020 ACS 5-Year Data Releases

2016-2020 ACS 5-Year Standard Release	
Data Products	Target Release
5-Year Data Products	December 2021
5-Year Variance Replicate Estimates	January 2022
5-Year Public Use Microdata Sample (PUMS)	February 2022



#### **ACS** Resources









#### **Audio Conference Access Information**

You must call by phone to ask questions
Toll-free number: 888-566-5775
Participant passcode: 6714070
Dial \*1 for the operator

- Recording of today's webinar will be available in press kit and posted on Census Academy at: census.gov/data/academy/webinars.html
- Press kit available at: census.gov/newsroom/presskits/2021/impact-pandemic-2020-acs-1year.html



# The American Community Survey Subject Matter Experts

Name	Title
Michael Cook Sr.	Chief, Public Information Office
Donna Daily	Chief, American Community Survey Office
David Waddington	Chief, Social, Economic, and Housing Statistics Division
Mark Asiala	Assistant Division Chief, Decennial Statistical Studies Division
Nicole Scanniello	Assistant Division Chief, American Community Survey Office
Hyon B. Shin	Assistant Division Chief, Social, Economic, and Housing Statistics Division
Nathan Walters	Assistant Division Chief, American Community Survey Office
David Raglin	Branch Chief, American Community Survey Office
Jonathan Rothbaum	Research Economist, Social, Economic, and Housing Statistics Division



July 29, 2021

Additional questions?

Contact PIO

301-763-3030

pio@census.gov

